

HAVE YOUR TEAM WAKE UP TO AUSTEX. JOIN BUSY RESOURCE PROFESSIONALS WHO READ THE AUSTEX EMAIL FIRST –

Reviews every Resource Project announcement.

Provides quick identification of opportunities.

Includes Industry Veteran's independent views.

A link to every announcement to find out more.

11100

EASY TO FOLLOW, SPIN FREE, HONEST, INDEPENDENT – THAT IS AUSTEX.

FOR YOUR FREE TRIAL

EMAIL ROB@AUSTEXRESOURCES.COM

PHONE 0418 712 011

ASX RESOURCE SECTOR The Opportunities Ahead

By ROB MURDOCH
FAusIMM CP (Geology & Management) FAIG
Principal Consultant.

IMPORTANT DISCLAIMER

IT IS IMPORTANT TO NOTE THAT AUSTEX WILL NOT BE RESPONSIBLE FOR ANY LOSS INCURRED FROM ANY INVESTMENT MADE BY ANY READER OF AUSTEX LITE INTO ANY COMPANY WHATSOEVER. AUSTEX RESOURCE OPPORTUNITIES Pty Ltd (AUSTEX) principal consultant is Rob Murdoch FAIG F AusIMM CP (Geology & Management). Rob has 52 years of experience as a geologist and company executive involved in the management of Junior Resource Companies listed on ASX TSXV & AIM. Any opinion expressed herein based on Rob's experience & is an opinion.

AUSTEX IS NOT A FINANCIAL ADVISOR Hence, we do not and cannot recommend any company mentioned & readers must seek their own independent financial advice and undertake their own due diligence prior to making any investment into any Company mentioned herein.

1. MARKET TIMING OPPORTUNITY



AVERAGE SHARE PRICE – ALL ASX RESOURCE COMPANIES **OVER THE LAST 2 YEARS.**



2. OPPORTUNITIES IN DIFFERENT MARKET CAP RANGES



THE ASX RESOURCES MARKET QUARTILE RANGES Figures based on share Prices 14th JUNE 2024

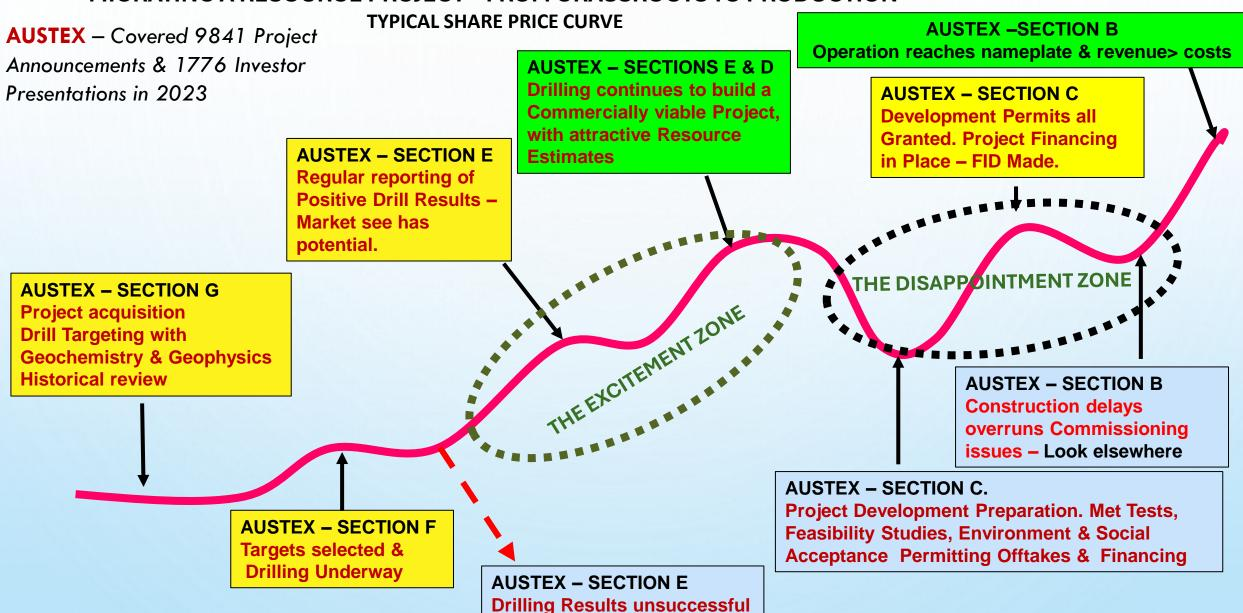
QUARTILE	MARKET CAP RANGE \$A	LAST 24 MTHS	LAST 12 MONTHS	LAST 6 MONTHS	LAST 3 MONTHS	LAST ONE MONTH	LAST WEEK
FIRST	+64M	+84.2%	+20.9%	+12.7%	+8.9%	-8.0%	-5.1%
SECOND	+17M-64M	-23.3%	-10.2%	-1.5%	+7.2%	-5.8%	-3.0%
THIRD	+6.5M-17M	-46.1%	-30.9%	-13.1%	+2.7%	-4.0%	-2.6%
FOURTH	-6.5M	-69.7%	-50.9%	-35.3%	-16.0%	-9.4%	-5.0%
ALL COMPANIES		-11.5%	-17.5%	-9.4%	+0.6%	-6.8%	-3.9%

Updates Every Monday in the AUSTEX LITE

3. PROJECT STATUS OPPORTUNITIES



MIGRATING A RESOURCE PROJECT – FROM GRASSROOTS TO PRODUCTION



Return to go.

4. OPPORTUNITY IN THE PROJECTS WITH PROGRESS THAT STANDS OUT

THE DAY TRADERS V AUSTEX STANDOUT PROJECT Case History - Feb 24





ANNOUNCEMENT	COMPANY W	HOSE SHARE PRICE RO	SE THE MOST THAT DAY	COMPANY HOLDING AUSTEX STANDOUT PROJECT			
DATE	CODE	COMMODITY	% SHARE PRICE CHANGE End of Feb to End May	CODE	COMMODITY	% SHARE PRICE CHANGE End of Feb to End May	
1/2/24	STM	COPPER	-16.7%	STM	COPPER	-16.7%	
2/2/24	AM7	LITHIUM	-31.3%	CNB	COPPER	13.8%	
5/2/24	CDT	GRAPHITE	-15.4%	SLR	GOLD	42.5%	
6/2/24	TTM	GOLD COPPER	50.0%	EVN	GOLG	35.8%	
7/2/24	SHN	GOLD	31.8%	SHN	GOLD	31.8%	
8/2/24	QXR	NICKEL	-52.4%	SXG	GOLD	119.2%	
9/2/24	VMS	RARE EARTHS	30.0%	SYR	GRAPHITE	-35.9%	
12/2/24	SI6	RARE EARTHS	-25.0%	TMS	GOLD COPPER	-24.1%	
13/2/24	GSR	GOLD	57.1%	AZS	LITHIUM	1.4%	
14/2/24	CTN	LITHIUM	-25.0%	SSR	COPPER	18.7%	
16/2/24	OLY	LITHIUM	-63.3%	MAC	COPPER	12.9%	
19/2/24	IPT	HPA	68.2%	LDR	GOLD	75.0%	
20/2/24	HLX	COPPER	-25.0%	SYA	LITHIUM	-12.2%	
21/2/24	AUZ	RARE EARTHS	-43.8%	ILU	HEAVY MINERALS	0.7%	
23/2/24	SRZ	TIN	72.2%	PRU	GOLD	40.6%	
26/2/24	PL3	RARE EARTHS	-30.0%	TOU	GAS	9.4%	
	ENV	RARE EARTHS	-62.8%	DYL	URANIUM	22.6%	
	AVER	RAGE PRICE CHA	NGE -4.8%	AVER	AGE PRICE CHAI	NGE 19.7%	

THE ASX RESOURCES MARKET ROSE 5.4% OVER THE PERIOD END OF FEB TO MAY 24

AUSTEX STANDOUT PROJECT EVERY DAY IN THE AUSTEX REPORT - Progress that is the most unique-AUSTEX DOES NOT RECOMMEND ANY COMPANIES

5. COMMODITY SELECTION - NAVIGATION THE DISAPPOINTMENT ZONE



TIME TO ADVANCE A PROJECT FROM DFS TO FID IS GROWING & FRUSTRATES MANAGEMENT & THE MARKET

Securing All the Permitting, Securing 100% Offtake and Putting all the Project Financing Together Varies by Commodity -

1. The Easiest & Quickest - Smaller Project can be brought into production

GOLD/SILVER – Especially WA Lots of Mills present. Easy to Explore, Proven Metallurgy, Easy to market Many Take over Opportunities **COPPER, LEAD, ZINC, TIN, TUNGSTEN** Straight forward to concentrate stage- Established LME Market. Good ASX Producers

2 Bulk Projects – More Environmental & Social Licence Changes

IRON ORE, MANGANESE, HMS, BAUXITE, FERTILIZERS KAOLIN SILICA—Established Markets. Moderately easy to Finance.

3. Energy Projects - Political Barriers to overcome in addition to the Environment & Social Licence Issues.

OIL GAS COAL – Good Demand & established Markets. Has Political challenges. Many ASX Producers URANIUM – Good forward Market outlook. Political Challenge despite low emissions. Several emerging ASX producers

4. Emerging Minerals – Market Dominated By China – Concentrates need further processing to a Downstream Product.

LITHIUM – Demand for Spodumene Deposits in WA & Brine Deposits in Argentina. Several WA Producers on ASX. **RARE EARTHS** – Easy to find – But difficult beyond producing MREC. Downstream Process Complex & Project Financing Challenging. **NICKEL COBALT** –Indonesian/Chinese dominated. Local Production mothballed. Downstream Processing harder to Finance. **GRAPHITE VANADIUM** – Limited Concentrate Market. Have to produce Downstream Battery Products

- Brazil Rare Earth Project popular— Good geology. But longer-term what are the development risks? REE stocks -20% YTD Brazil +3.3%
- Remember last year it was Lithium in WA & Canada Lithium Stocks -11.2% YTD WA -42% Canada -23%

6. - SHARE PRICES CHANGES UNDER PERFORMING COMMODITY PRICE CHANGES

ASX RESOURCE MARKET – By Commodity Mid Mar 24-Mid June 24

Share Price last 3 mg		Commodity Price change last 3 months		Share Price change last 3 months		Commodity Price change last 3 months	
BAUXITE	29%	ALUMINIUM	10.5%	TUNGSTEN	-4.3%		
HMS	28.5%	TITANIUM	-3.8%	FERTILISERS	-4.4%		
IRON ORE	15.5%	IRON ORE	-9.6%	OIL GAS	-4.6%	NATURAL GAS OIL (BRENT)	63.7% -1.4%
MANGANESE	13.7%	MANGANESE	84.4%	NICKEL PGM	-5.8%	PLATINUM NICKEL METAL	4.4% 0.4%
COPPER	9.3%	COPPER	0.7%	LITHIUM	-6.8%	LITHIUM CO3	-10.1%
DIVERSIFED	8.8%			ZINC LEAD	-8.5%	ZINC LEAD	12.6% 3.2%
GOLD SILVER	8.0%	SILVER GOLD (AUD) GOLD (USD)	18.1% 6.8% 6.6%	RARE EARTHS URANIUM	-8.8% -9.1%	NEODYMIUM URANIUM	-1.1% -8.0%
TIN	6.0%	TIN METAL	21.1%	KAOLIN HPA	-15.4 %		
MINOR GASES	5.4%			GRAPHITE	-17.2%		
COAL	5.2%	THERMAL COAL	0.7%	SILICA	-19.2%		
VANADIUM	4.0%			COBALT	-32.1%	COBALT	-4.7%

	COMMODITY SLIDE
SILVER	-7.80%
PLATINUM	-5.40%
NICKEL	-4.40%
LITHIUM CO3	-3.90%
GOLD (USD)	-3.10%
LEAD	-3.00%
GOLD (AUD)	-2.50%
ZINC	-2.30%
URANIUM	-1.40%
IRON ORE 62%	-1.30%
NEODYMIUM	-1.10%
COPPER	-0.70%
THERMAL COAL	0.40%
MANGANESE 37%	1.60%
OIL (BRENT)	2.90%
NATURAL GAS	3.50%
TIN	4.40%



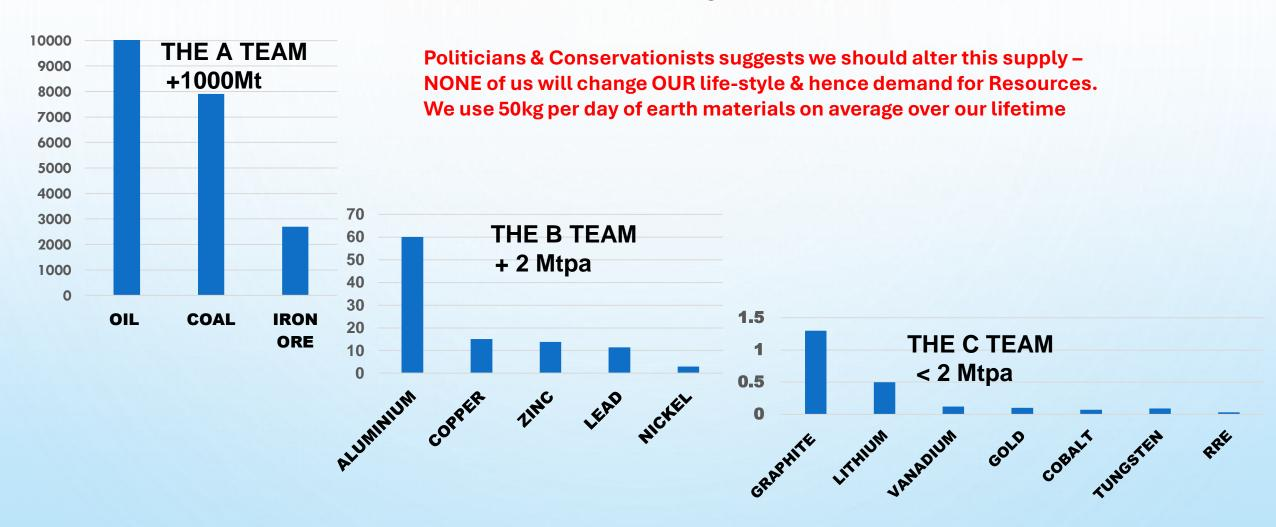






COMMODITY SELECTION – THE BIGGER THE DEMAND THE EASIER TO SECURE OFFTAKE

Will the demand levels change?



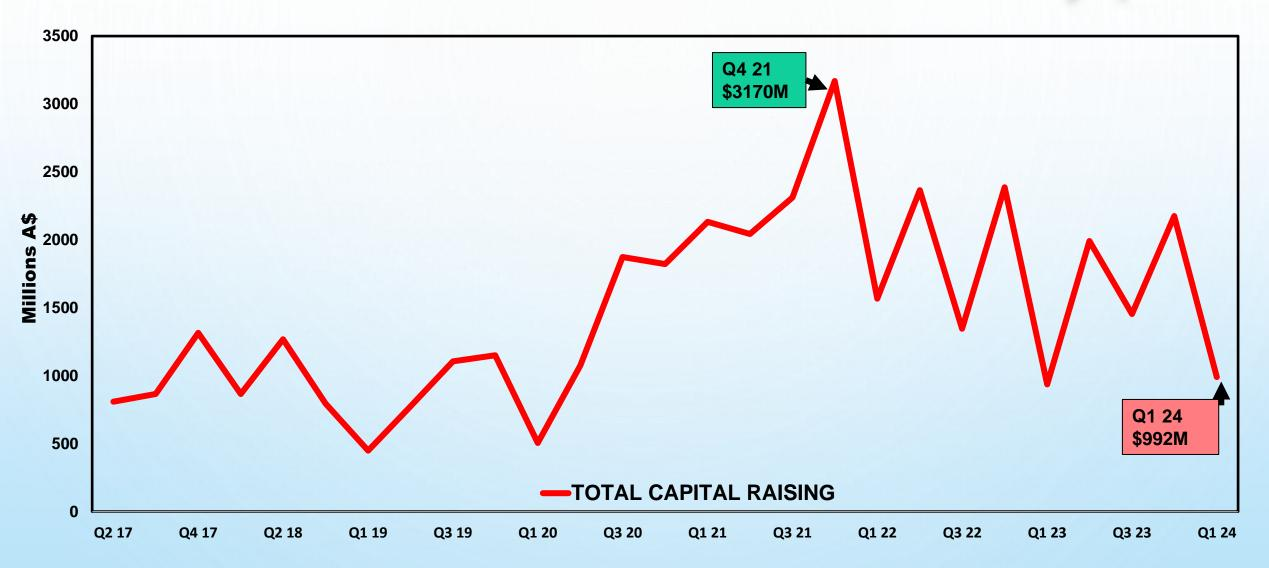
And beware of hockey stick like projections of commodity use

■ GLOBAL DEMAND Mt

7. FUNDS ARE NEEDED TO ADVANCE A PROJECT



APPENDIX 5B- TOTAL CAPITAL RAISING BY EXPLORERS & EMERGENT PRODUCERS



AUSTEX - QUARTERLY CASH FLOW SPREADSHEETS - 2017-2024

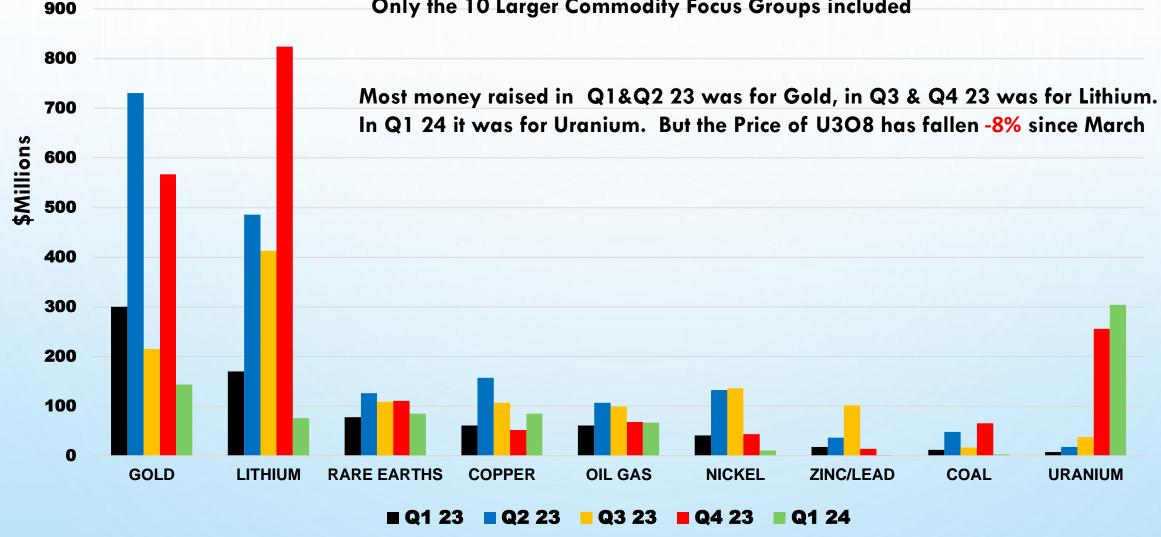
8 THE NEED TO PICK COMMODITIES WHERE FUNDS ARE AVAILABLE



CAPITAL RAISINGS – ASX APPENDIX 5B RESOURCE COMPANIES

2023 & Q1 2024

Only the 10 Larger Commodity Focus Groups included



SOURCE - AUSTEX QUARTERLY CASH FLOW SPREADSHEETS

ASX RESOURCE LARGEST CAPITAL RAISINGS Q1 24



CAPITAL RAISINGS >\$15M

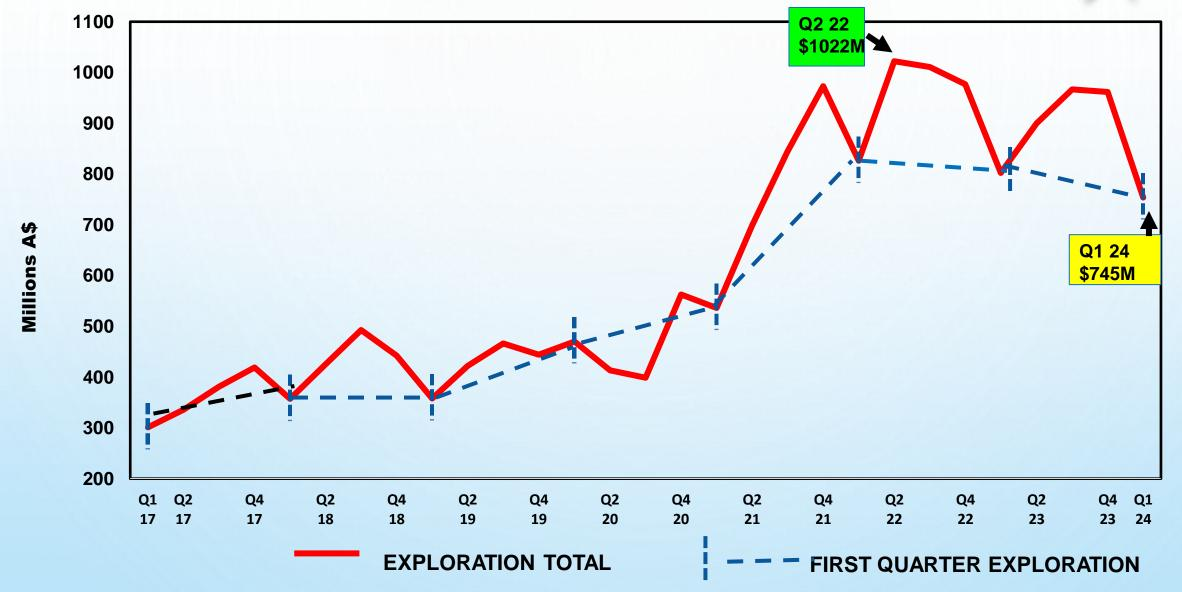
CODE	COMPANY	LOCATION	COMMODITY	CAPITAL RAISING \$K
DYL	DEEP YELLOW	NAMIBIA	URANIUM	140,505
SYR	SYRAH RESOURCES	MOZAMBIQUE	GRAPHITE	50,519
RLT	RENERGEN	SOUTH AFRICA	HELIUM/GAS	44,000
PEN	PENINSULA ENERGY	USA WYOMING	URANIUM	42,877
WA1	WA1 RESOURCES	WEST AUST	RARE EARTHS	40,000
LOT	LOTUS RESOURCES	MALAWI	URANIUM	30,000
ОВМ	ORA BANDA	WEST AUST	GOLD	30,000
EQR	EQ RESOURCES	QUEENSLAND	TUNGSTEN	25,000
RXM	REX MINERALS	SOUTH AUST USA	COPPER	22,821
GLN	GALEN LITHIUM	ARGENTINA	LITHIUM	20,503
LCY	LEGACY IRON ORE LIMITED	WEST AUST	IRON ORE Au	19,601
AEE	AURA ENERGY	MAURITANIA SWE	URANIUM	16,764
CAI	CALIDUS RESOURCES	WEST AUST	GOLD	16,400
IVZ	INVICTUS ENERGY	ZIMBABWE	OIL GAS	16,309
COI	COMETRIDGE	QUEENSLAND	OIL GAS	15,545
GEN	GENMIN LIMITED	GABON	IRON ORE	15,268
ВОЕ	BOSS ENERGY	SOUTH AUST	URANIUM	15,002

SOURCE -AUSTEX - QUARTERLY CASH FLOW SPREADSHEETS - ON SALE NOW!!!
INFORMATION ONLY - AUSTEX DOES NOT RECOMMEND ANY COMPANIES

9. WITHOUT EXPLORATION THERE IS NO RESOURCE PROJECT

2017 -2024 ASX APPENDIX 5B TOTAL EXPLORATION QoQ



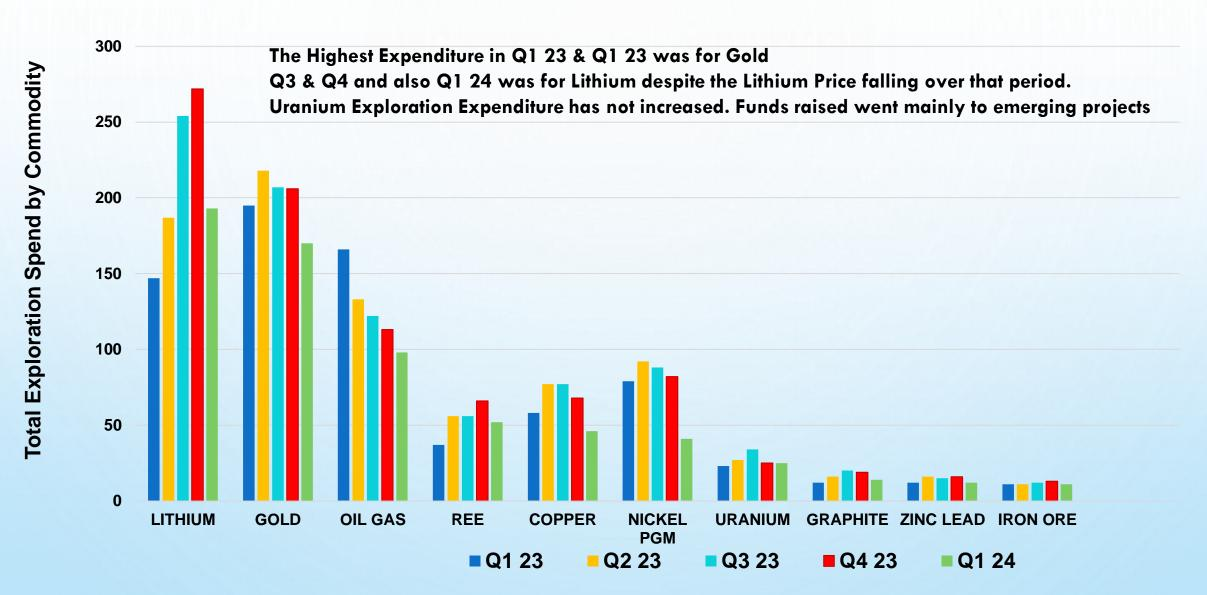


AUSTEX QUARTERLY CASH FLOW SPREADSHEETS

11. EXPLORATION SPENDING BY COMMODITY



Top 10 Commodities Q1 24



SOURCE - AUSTEX QUARTERLY CASH FLOW SPREADSHEETS

LARGEST EXPLORATION SPEND Q1 24

	ST	EV
T		

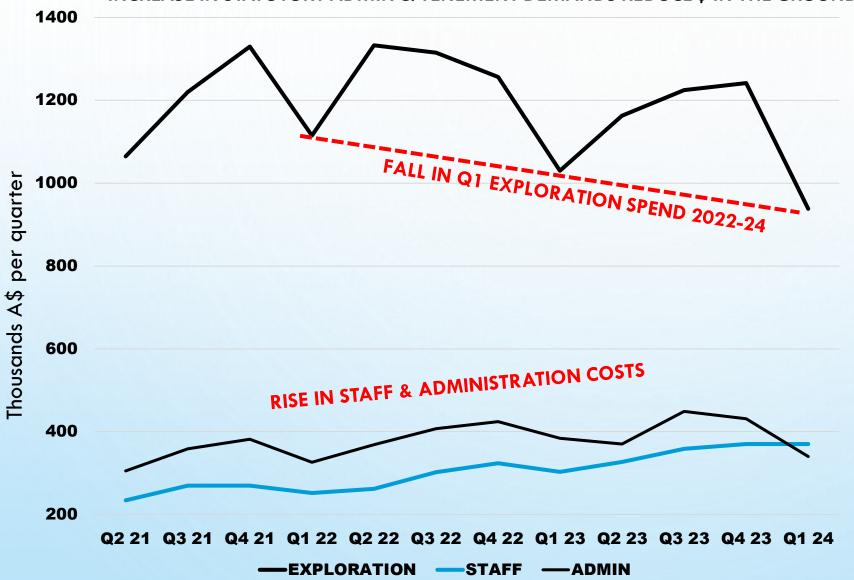
CODE	COMPANY	LOCATION	COMMODITY	CAPITAL RAISING \$K
STX	STRIKE ENERGY	WEST AUST	OIL GAS	-31,924
GLN	GALEN LITHIUM	ARGENTINA	LITHIUM	-24,549
DEG	DE GREY MINING	WEST AUST	GOLD Ag	-20,343
GMD	GENESIS MINERALS	WEST AUST	GOLD	-19,890
MAY	MELBANA ENERGY	CUBA	OIL GAS	-17,205
AZS	AZURE MINERALS	WEST AUST	LITHIUM Ni	-15,365
LRS	LATIN RESOURCES	BRAZIL	LITHIUM	-12,376
DLI	DELTA LITHIUM	WEST AUST	LITHIUM	-11,678
IVZ	INVICTUS ENERGY	ZIMBABWE	OIL GAS	-11,039
WR1	WINSOME RESOURCES	CANADA	LITHIUM	-11,004
AQC	AUSTRALIAN PACIFIC COAL	NSW	COAL	-9,826
INR	IONEER	USA	LITHIUM Au Cu	-8,859
FFM	FIREFLY METALS	CANADA	GOLD	-8,142
PDI	PREDICTIVE DISCOVERY	GUINEA	GOLD	-7,735
SYA	SAYONA MINING	CANADA	LITHIUM	-7,692
CHN	CHALICE MINING	WEST AUS	NICKEL PGE Cu	-7,210

SOURCE -AUSTEX - QUARTERLY CASH FLOW SPREADSHEETS - ON SALE NOW!!!
INFORMATION ONLY - AUSTEX DOES NOT RECOMMEND ANY COMPANIES

ASX RESOURCES COMPANIES - Average Exploration, Administration & Staff Expenditure QoQ



INCREASE IN STATUTORY ADMIN & TENEMENT DEMANDS REDUCE \$ IN THE GROUND



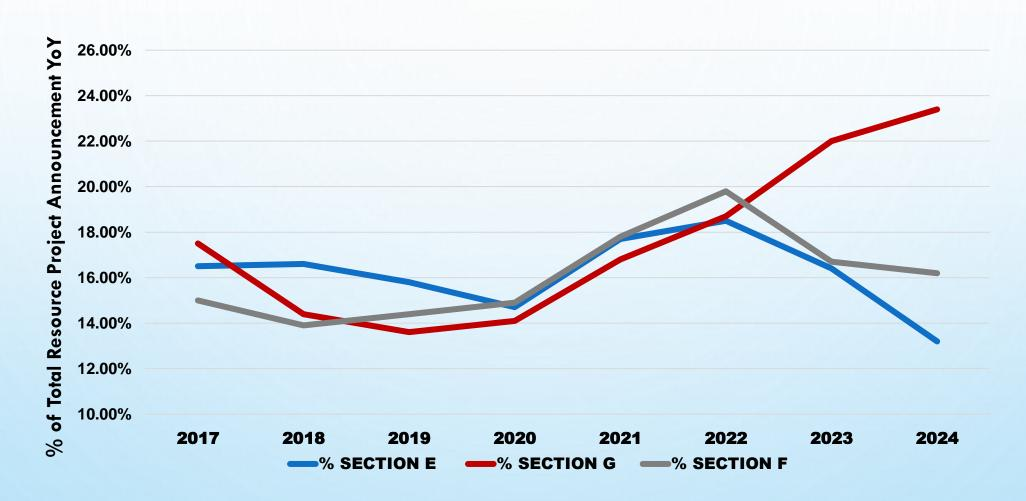
QUARTER	% A+\$/E
Q1 24	75%
Q4 23	64%
Q3 23	66%
Q2 23	70%
Q123	67%
Q4 22	59%
Q3 22	54%
Q2 22	47%
Q1 22	52%
Q4 21	49%
Q3 21	51%
Q2 21	51%

% A+S/E = (Administration + Staff) as a Percentage of Exploration Costs

10. WITHOUT DRILLING THERE IS NO DISCOVERY

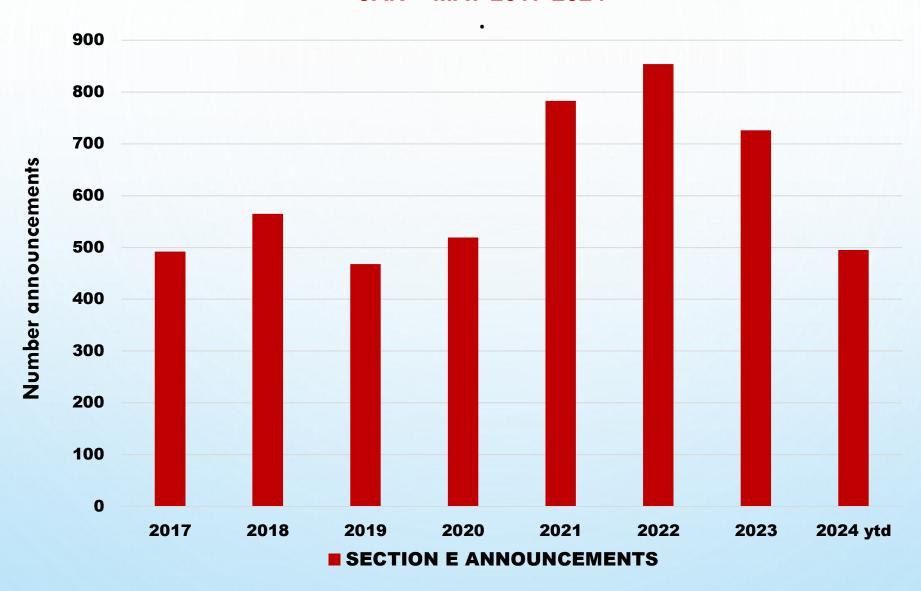


AUSTEX FIRST QUARTILE SECTION E F & G ANNOUNCEMENTS 2017 -2024 - As a Percentage of Total Resource Project Announcements



DRILLING RESULTS ANNOUNCEMENTS IN AUSTEX REPORTS JAN – MAY 2017-2024



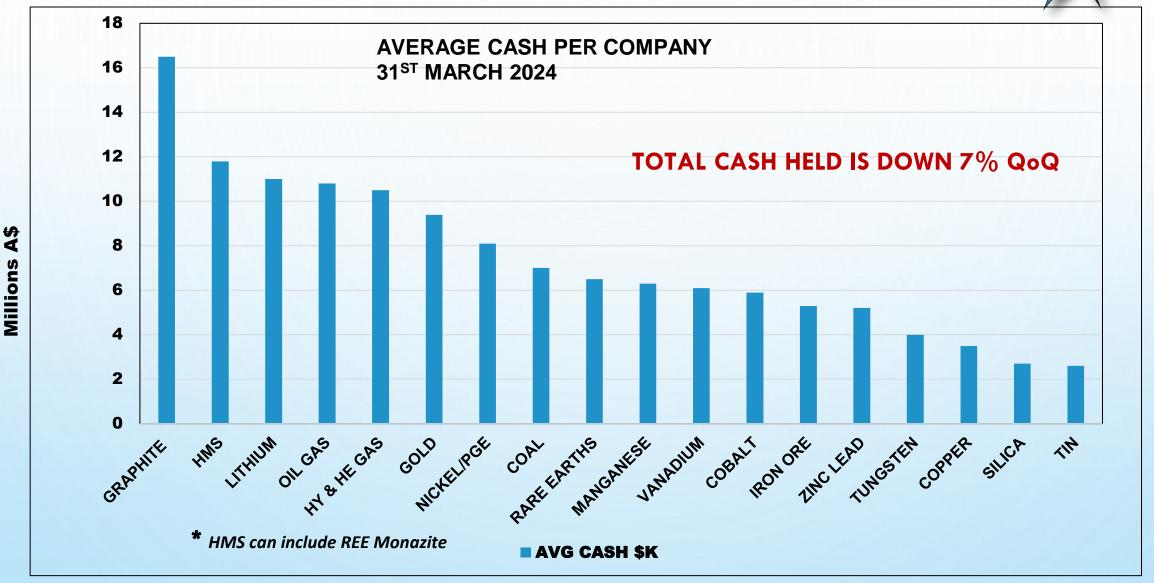


SECTION E = Drilling Results with Assays.

12. CASH IS KING - AVERAGE CASH HELD BY COMMODITY

ASX -APPENDIX 5B Companies - 88% of the Total ASX Resources Sector





ASX RESOURCE MOST CASH – 31st March 2024



358,136 341,790 318,657
341,790 318,657
318,657
·
180,531
168,994
160,921
155,614
113,853
104,277
100,201
100,153
99,527
99,108
98,866
90,131
86,534
80,367

SOURCE -AUSTEX - QUARTERLY CASH FLOW SPREADSHEETS - ON SALE NOW!!!
INFORMATION ONLY - AUSTEX DOES NOT RECOMMEND ANY COMPANIES

13. GOLD PRODUCERS - PERFORMANCE - LOWER AISC PRODUCERS



	Q2 23		Q:	3 23	Q4	Q4 23		Q1 24	
CODE	Au Koz	AISC/oz							
EMR	27.2	1231	28.1	1292	29.2	1214	28.5	1272	
RMS	68.7	1648	55.5	1995	68.5	1837	86.9	1344	
EVN	159.7	1912	158.3	1612	161.1	1618	185	1464	
СММ	28.9	1311	29.7	1315	30.4	1333	26	1515	
SLR	81.6	1598	65.1	1717	56.6	1868	65	1522	
NST	428.3	1700	369.2	1939	412	1824	387	1844	
RED	61.7	1690	55	1696	53	2328	50.1	1926	
WAF	57	1819	55.7	1827	58	1566	56.5	1986	
TIE	15.6		33.7		35.6	1993	37.1	2065	
PRU	136.6	1571	132.8	1471	128.8	1555	128.8	2098	
GOR	38.2	1620	44.3	1682	37.3	1973	32.1	2194	
RSG	84.4	2322	74.1	2290	79.4	2250	76.3	2305	
AMI	16	2212	16.8	2220	14.9	2081	14.5	2306	
CAI	16.2	2245	13.7	2797	12	3011	15.1	2429	
CYL	4.9	2763	19.2	2507	26.3	2861	28.1	2436	
ALK	15.8	2174	15.9	2156	13.1	2220	10.8	2454	
WGX	68.4	1780	63.1	1935	59.2	2245	52.1	2492	
GMD			34.1	2088	35.3	2141	30.5	2497	
PNR	10.3		13.1		18.2		19.2	2561	
KSN	4.8	1494	4.2	1830	3.6	2302	3	2597	
ОВМ	12.2	3107	16.3	2953	15.8	2499	17.4	2721	
RRL	122.5	1851	111.4	2106	109.2	2133	90.6	2735	
SBM	77.1	2145	29.6	2495	13	3889	17.3	3074	
BCN	7.6	1698	7.2	1558	6.7	2307	6.2	3092	
KCN			8.3		9.5		9.7		
AVERAGE	100.3	1610.0	93.4	1654.6	97.3	1737.2	98.5	1748.2	

Average AISC has increased 8.6% over last 4 quartiles

TO WRAP UP - THE ASX RESOURCES SECTOR



Most Important

- Projects with Standout Results during the drilling stage in established Geological Terranes
- Top Half by Market Cap offers the best opportunities Say + \$20M
- Established Commodities where there is a large & open International Market

Also, Important -

- Companies with Cash + \$3M & a History of Raising Capital at attractive rates to Shareholders
- Exploration focused planning to spend +\$1M/quarter in attractive geological terranes & low political risk countries.
- Below average Administration/Exploration Ratio of 20%.

What to ignore - Not Tips & Hot Copper - always do your own due diligence

WORST PERFORMED COMMODITES LAST WEEK WERE GOLD, LITHIUM, ZINC & NICKEL

Below the worst performed Companies in the First Quartile by Market Cap in those sectors

code	Commodities	% Price change 3 Months	% Price Change Last week	Market Cap \$M	code	Commodities	% Price change 3 Months	% Price Change Last week	Market Cap \$M
CHN	NICKEL PGE Cu	19.1%	-19.8%	497	TCG	GOLD	15.6%	-14.0%	138
ORN	ZINC Cu Au Ni	15.4%	-16.7%	103	INR	LITHIUM Au	-6.1%	-13.9%	291
AGY	LITHIUM	-48.9%	-16.4%	135	RSG	GOLD	37.8%	-13.6%	1171
BC8	GOLD	30.0%	-16.1%	82	GMD	GOLD	-10.2%	-13.3%	1837
LTM	LITHIUM	-20.1%	-15.7%	3395	IGO	NICKEL LI	-18.3%	-13.0%	4219
SXG	GOLD	24.5%	-15.4%	520	PNR	GOLD PGM	50.0%	-12.9%	530
LRS	LITHIUM	-9.1%	-14.9%	559	IVR	GOLD SILVER	16.3%	-12.3%	82
KCN	GOLD	17.7%	-14.8%	407	NIC	NICKEL	10.5%	-12.3%	1775
PMT	LITHIUM	-34.2%	-14.5%	466	PLS	LITHIUM Ta	-17.1%	-12.2%	9392
схо	LITHIUM	-48.9%	-14.4%	201	LTR	LITHIUM	-16.8%	-12.1%	2261

INFORMATION ONLY – AUSTEX DOES NOT RECOMMEND COMPANIES

Whilst we have Listed the Factors to take into consideration Above-



Resources is an Ever-Moving Complex Market where there is no one Answer So why not join the hundreds of Resource professionals that

WAKE UP TO AUSTEX - Every Trading Day Morning

- AUSTEX LITE A weekly reconciliation of share price movements & commodity price movements.
- AUSTEX REPORT Daily Report that keeps busy Resource Industry People up to date on ASX Resource Projects
- AUSTEX SPREADSHEETS Quarterly compilation comprising 22 different columns from all ASX Resource Appendix 5B
 Cash flow reports There were 774 Companies in the Q1 24 report

FIERCY INDEPENDENT & HIGHLY EXPERIENCED, - THAT'S AUSTEX

For a complimentary copy of this presentation &/or for a trial subscription of any or all of the above products